

A-TRACK HOUSING FAMILY

Semi-Custom to Meet Your Needs





Semi-Custom

Offered in a variety of shapes and sizes and endless customizable options

End to End Connectivity

Using our patent pending coupling mounting clips, A-Track offers an elegant solution no matter how short or long your fixture needs to be

Made in the USA

Fabricated of high quality American aluminum and premium optic diffuser lenses

Custom Lengths Pre-assembled: ≤ 8 ft. (96 in) Assembly Required: > 8 ft. (96 in)



Components of a complete system include: Aion LED A-Track Light Engine, Aion LED A-Track housing with diffuser lens, & Aion LED driver (power supply). Dimmer not included. Approved dimmers, controls, power supplies, cable, & other components only. Contact Aion LED for questions regarding compatibility. Electrician installed. Strictly adhere to NEC & local building code. Limited 5-year warranty against manufacturing defects only, does not cover labor; voided by: inadequate ventilation, field modifications, installation by unqualified personnel, unapproved controls, drivers, cabling, other devices, not following installation guidelines & protocol, general negligence. Installer assumes all liability with regard to property & safety. This product is UL listed. See separate "Aion LED Warranty Terms" & additional instructional materials for more information. Authorized installers only. Systems tested prior to shipping.

Tested as suitable for use within clothing closet spaces by ETL/ Intertek

Must be installed in accordance with NEC 410.16 for use in clothing closet spaces

See separate installation instructions Patent Pending - Made in the USA





Customization Options

AT-Series A-Track fixtures are semi custom and made to order. If an additional option or feature is needed, please contact Aion LED to discuss.



Finish

Profile
Shallow/ Narrow
Narrow
Standard
Deep
45° Asymmetrical

C 1 1

Mounting
Mounting Cline

Mounting Clips Pivot Mounting Clips HD Adhesive backing

Wiring

24" Leads 48" Leads Custom length leads M/F Disconnect Plugs Color: White/ Black

AT Series A-Track orders include: A -Track housing, lens, end caps, end cap screws, wire grommets & mounting clips

Tested as suitable for use within clothing closet spaces by ETL/ Intertek

Must be installed in accordance with NEC 410.16 for use in clothing closet spaces

*AT402 Narrow Profile Only



Components of a complete system include: Aion LED A-Track Light Engine, Aion LED A-Track housing with diffuser lens, & Aion LED driver (power supply). Dimmer not included. Approved dimmers, controls, power supplies, cable, & other components only. Contact Aion LED for questions regarding compatibility. Electrician installed. Strictly adhere to NEC & local building code. Limited 5-year warrantly against manufacturing defects only, does not cover labor; volded by: inadequate ventilation, field modifications, installation by unqualified personnel, unapproved controls, drivers, cabling, other devices, not following installation guidelines & protocol, general negligence. Installer assumes all liability with regard to property & safety. This product is UL listed. See separate "Aion LED Warranty Terms" & additional instructional materials for more information. Authorized installers only. Systems tested prior to shipping.



AIONLED.COM | (415) 255-AION Modified: March 14, 2018 © 2018 Aion LED. All Rights Reserved

Clear Prismatic Grazer*

Lens Frosted

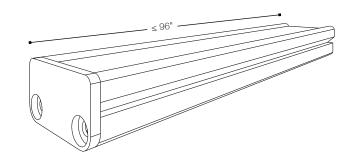
Feed End Rear Side

Anodized Silver Anodized Dark Bronze Custom Color

Length Custom pre-cut Field Cuttable

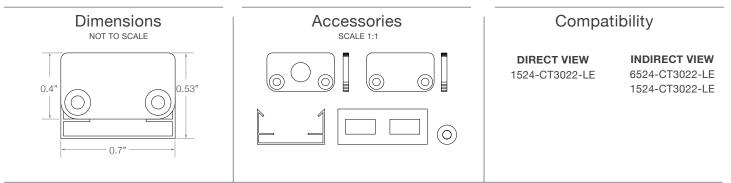


AT401 Shallow, Narrow Profile

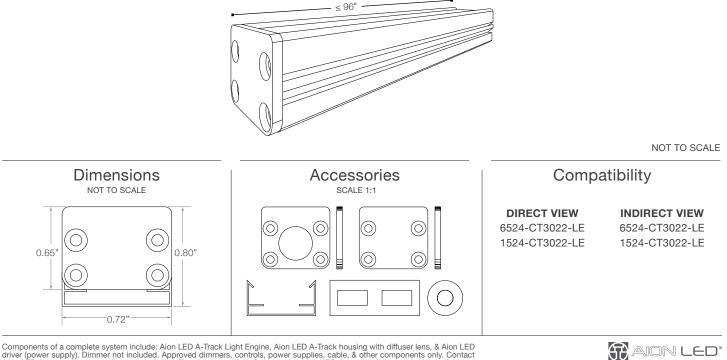


NOT TO SCALE

AIONLED.COM | (415) 255-AION Modified: March 14, 2018 © 2018 Aion LED. All Rights Reserved

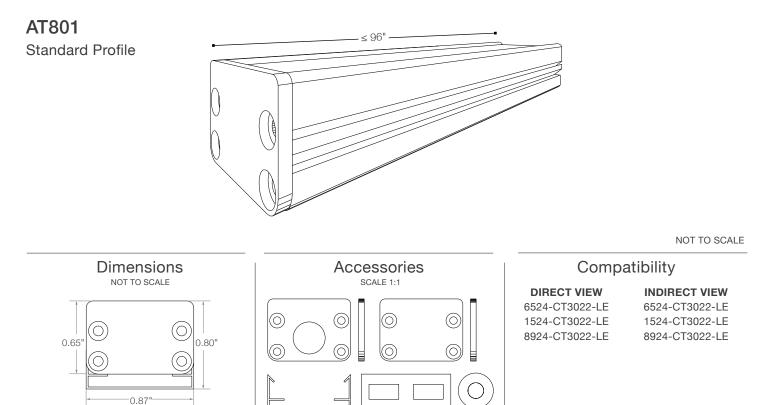


AT402 Narrow Profile



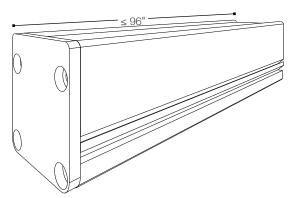
Components of a complete system include: Aion LED A-Track Light Engine, Aion LED A-Track housing with diffuser lens, & Aion LED driver (power supply). Dimmer not included. Approved dimmers, controls, power supplies, cable, & other components only. Contact Aion LED for questions regarding compatibility. Electrician installed. Strictly adhere to NEC & local building code. Limited 5-year warrantly against manufacturing defects only, does not cover labor; volded by: inadequate ventilation, field modifications, installation by unqualified personnel, unapproved controls, drivers, cabling, other devices, not following installation guidelines & protocol, general negligence. Installer assumes all liability with regard to property & safety. This product is UL listed. See separate "Aion LED Warranty Terms" & additional instructional materials for more information. Authorized installers only. Systems tested prior to shipping.

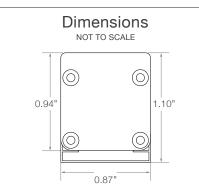


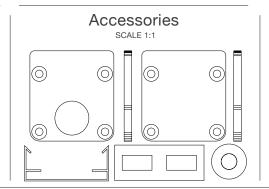


AT802

Deep Profile







NOT TO SCALE

Compatibility

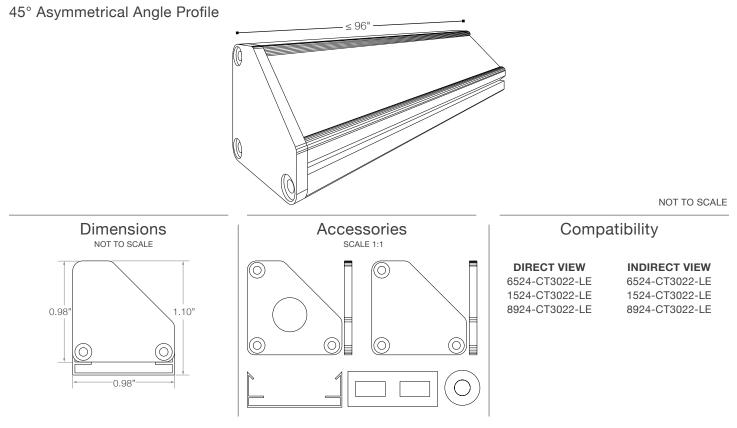
DIRECT VIEW 6524-CT3022-LE 1524-CT3022-LE 8924-CT3022-LE INDIRECT VIEW 6524-CT3022-LE 1524-CT3022-LE 8924-CT3022-LE

Components of a complete system include: Aion LED A-Track Light Engine, Aion LED A-Track housing with diffuser lens, & Aion LED driver (power supply). Dimmer not included. Approved dimmers, controls, power supplies, cable, & other components only. Contact Aion LED for questions regarding compatibility. Electrician installed. Strictly adhere to NEC & local building code. Limited 5-year warranty against manufacturing defects only, does not cover labor; voided by: inadequate vertilation, field modifications, installation by unqualified personnel, unapproved controls, drivers, cabling, other devices, not following installation guidelines & protocol, general negligence. Installer assumes all liability with regard to property & safety. This product is UL listed. See separate "Aion LED Warranty Terms" & additional instructional materials for more information. Authorized installers only. Systems tested prior to shipping.



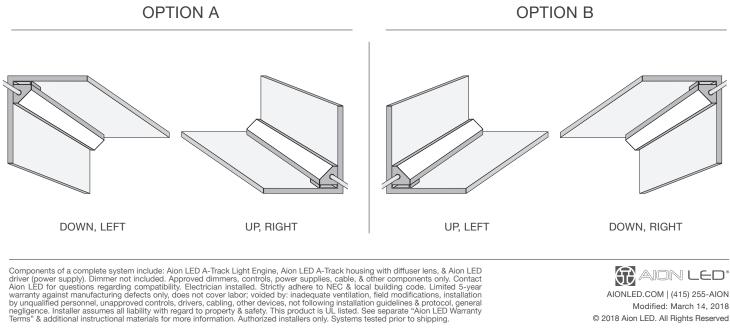


AT845



Power Leads & Plugs Orientation Options

If an orientation isn't selected, AT845 Fixtures will be delivered unassembled



Modified: March 14, 2018 © 2018 Aion LED. All Rights Reserved



AION LED OPTICS

UV stabilized and won't yellow in direct sunlight



Narrow Angle 15° Collimation Optic Compatible with AT402







Components of a complete system include: Aion LED A-Track Light Engine, Aion LED A-Track housing with diffuser lens, & Aion LED driver (power supply). Dimmer not included. Approved dimmers, controls, power supplies, cable, & other components only. Contact Aion LED for questions regarding compatibility. Electrician installed. Strictly adhere to NEC & local building code. Limited 5-year warrantly against manufacturing defects only, does not cover labor; volded by: inadequate ventilation, field modifications, installation by unqualified personnel, unapproved controls, drivers, cabling, other devices, not following installation guidelines & protocol, general negligence. Installer assumes all liability with regard to property & safety. This product is UL listed. See separate "Aion LED Warranty Terms" & additional instructional materials for more information. Authorized installers only. Systems tested prior to shipping.



CT3022 Dynamic White Light Engi 95+ CRI Color Guarantee 2 Step MacAdam	nes					
22	24	27	30		ss 2 ry Location Fit Available	
2150K	2350K	2650K	2950K	50,000	Hour Min. Lifesp	an
	Standa	T3022-LE ard Output Row	1524-CT Mid O Com 1 R	output pact	High (3022-LE Dutput Row
	CH 1	CH 2	CH 1	CH 2	CH 1	CH 2
ССТ	@2150K WARM	@2950K COOL	@2150K WARM	@2950K COOL	@2150K WARM	@2950K COOL
Total Lumens	126.64	206.60	174	220.33	405.35	490
Input Power	2.26 W	2.82 W	2.87 W	2.86 W	5.60 W	5.61 W
Color Rendering Index	94+ CRI	92+ CRI	96+ CRI	98+ CRI	95+ CRI	98+ CRI
R9	71.30	68.06	87.55	95.63	96.13	97.89
Efficacy	56.80	79	61	77	72	87
Color Rendering Index	94+ CRI	92+ CRI	96+ CRI	98+ CRI	95+ CRI	98+ CRI
R9	71.30	68.06	87.55	95.63	96.13	97.89
Input Voltage (VDC)	24.00	24.00	24.00	24.00	24.00	24.00
Input Current (Amp)	0.09	0.11	0.12	0.12	0.23	0.23



Requires, Sold Separately: D100-X2 DRIVER w/ M-Series Power Supply and Aion LED Housing

Components of a complete system include: Aion LED A-Track Light Engine, Aion LED A-Track housing with diffuser lens, & Aion LED driver (power supply). Dimmer not included. Approved dimmers, controls, power supplies, cable, & other components only. Contact Aion LED for questions regarding compatibility. Electrician installed. Strictly adhere to NEC & local building code. Limited 5-year warrantly against manufacturing defects only, does not cover labor; voided by: inadequate ventilation, field modifications, installation by unqualified personnel, unapproved controls, drivers, cabling, other devices, not following installation guidelines & protocol, general negligence. Installer assumes all liability with regard to property & safety. This product is UL listed. See separate "Aion LED Warranty Terms" & additional instructional materials for more information. Authorized installers only. Systems tested prior to shipping.

AION LED"



8924-CT3022-LE

0

0

0

Г





DIM TO; GLOW TM

2 Channel Fixture: CH 1: 3000K ~2.8W/ft. CH 2: 2150K ~2.8W/ft. TOTAL: 5.61 W/ft.

Min. Increment: 2 in.

0.55"

0.10"

Maximum Increment: 30 ft.

	WARM	COOL
Total Lumens	126.64	206.60
Input Power	2.26 W	2.82 W
Efficacy	56.80	79
Color Rendering Index	94+ CRI	92+ CRI
R9	71.30	68.06
Input Voltage (VDC)	24.00	24.00
Input Current (Amp)	0.09	0.11
Correlated Color Temperature	2150K	2950K
CE PRO		Requires, Sold Separately: D100-X2 DRIVER w/

Components of a complete system include: Aion LED A-Track Light Engine, Aion LED A-Track housing with diffuser lens, & Aion LED driver (power supply). Dimmer not included. Approved dimmers, controls, power supplies, cable, & other components only. Contact Aion LED for questions regarding compatibility. Electrician installed. Strictly adhere to NEC & local building code. Limited 5-year warranty against manufacturing defects only, does not cover labor; voided by: inadequate ventilation, field modifications, installation by unqualified personnel, unapproved controls, drivers, cabling, other devices, not following installation guidelines & protocol, general negligence. Installer assumes all liability with regard to property & safety. This product is UL listed. See separate "Aion LED Warranty Terms" & additional instructional materials for more information. Authorized installers only. Systems tested prior to shipping.

LISTED E364348



M-Series Power Supply and Aion LED Housing



+DC24V

NAION LED

1524 SERIES

2" -

DIM TO GLOW

E364348 95+ CRI (2x)2.9W/FT

(





DIM T& GLOW™

2 Channel Fixture: CH 1: 3000K ~2.8W/ft. CH 2: 2150K ~2.8W/ft. TOTAL: 5.61 W/ft.

Min. Increment: 2 in.

Maximum Increment: 30 ft.

	COMBINED	WARM	COOL
Correlated Color Temperature	2519K	2150K	2950K
Lumens /ft.	386.95	174	220.33
Watts /ft.	5.61	2.87	2.86
Efficacy	69	61	77
Color Rendering Index	97	96	98
R9	94.39	87.55	95.63
Input Voltage (VDC)	24.00	24.00	24.00
Input Current (Amp)	0.23	0.12	0.12
		Require	es. Sold Separately: D100-X2 DRIVER w/

Requires, Sold Separately: D100-X2 DRIVER w/ M-Series Power Supply and Aion LED Housing

Components of a complete system include: Aion LED A-Track Light Engine, Aion LED A-Track housing with diffuser lens, & Aion LED driver (power supply). Dimmer not included. Approved dimmers, controls, power supplies, cable, & other components only. Contact Aion LED for questions regarding compatibility. Electrician installed. Strictly adhere to NEC & local building code. Limited 5-year warranty against manufacturing defects only, does not cover labor; voided by: inadequate ventilation, field modifications, installation by unqualified personnel, unapproved controls, drivers, cabling, other devices, not following installation guidelines & protocol, general negligence. Installer assumes all liability with regard to property & safety. This product is UL listed. See separate "Aion LED Warranty Terms" & additional instructional materials for more information. Authorized installers only. Systems tested prior to shipping.

LISTED E364348

> AION LED" AIONLED.COM | (415) 255-AION

Modified: August 7, 2018 © 2018 Aion LED. All Rights Reserved



2" Min. Increment

4"

00

00

ക

L I

6524-CT3022-LE Dynamic White Light Engine

6

0



DIM T& GLOW™

2 Channel Fixture: CH 1: ~5.6W/ft. CH 2: ~5.6W/ft. TOTAL: 11.04 W/ft.

0.55"

____0.10"

Minimum Increment: 2 in.

Maximum Increment: 8 ft.

	COMBINED	WARM	COOL
Correlated Color Temperature	2550K	2150K	2950K
Lumens /ft.	885	405.35	490
Watts /ft.	11.04	5.60	5.61
Efficacy	80	72	87
Color Rendering Index	96	95	98
R9	97.60	96.13	97.89
Input Voltage (VDC)	24.00	24.00	24.00
Input Current (Amp)	0.46	0.23	0.23

ROHS FC C FROHS ŰŲL LISTED

Requires, Sold Separately: D100-X2 DRIVER w/ M-Series Power Supply and Aion LED Housing

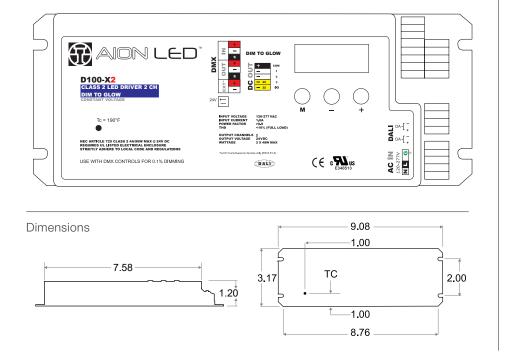
Components of a complete system include: Aion LED A-Track Light Engine, Aion LED A-Track housing with diffuser lens, & Aion LED driver (power supply). Dimmer not included. Approved dimmers, controls, power supplies, cable, & other components only. Contact Aion LED for questions regarding compatibility. Electrician installed. Strictly adhere to NEC & local building code. Limited 5-year warrantly against manufacturing defects only, does not cover labor; voided by: inadequate ventilation, field modifications, installation by unqualified personnel, unapproved controls, drivers, cabling, other devices, not following installation guidelines & protocol, general negligence. Installer assumes all liability with regard to property & safety. This product is UL listed. See separate "Aion LED Warranty Terms" & additional instructional materials for more information. Authorized installers only. Systems tested prior to shipping.

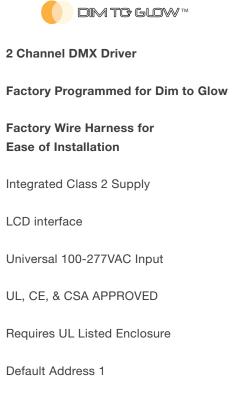




X2

DMX, 2 CHANNEL





MODEL	D100-X2	DIMENSIONS (L-W-H)"	9.06 x 3.15 x 1.18"
CASE	DRY & DAMP	PRIMARY BREAKER	AUTO-RESET
WATTAGE	96W @ 24 VDC	DIMMING	0.1%
INPUT VOLTAGE (Hz)	100-277 VAC, 60HZ	CONTROL TYPE	Aion LED AX5-2 Controller, DTM or 3rd Party DMX Interface
INRUSH CURRENT	120 VAC: 35A 240μs 277 VAC: 75A 240μs	3RD PARTY DMX COMPATIBILITY	Lutron, Vantage, Crestron, ETC AMX (ANY DMX)
INPUT CURRENT	120 VAC: 1.05A 277 VAC: 0.45A	THERMAL CLASS	(B) 130 C
POWER FACTOR	>0.94	MAX FEET 8924-CT3022	30 ft. (Max 48W/ Channel)
VOLTAGE LOADED	23.5 VDC	MAX FEET 1524-CT3022	30 ft. (Max 48W/ Channel)
VOLTAGE OPEN	24.2 VDC	MAX FEET 6524-CT3022	8 ft. (Max 48W/ Channel)

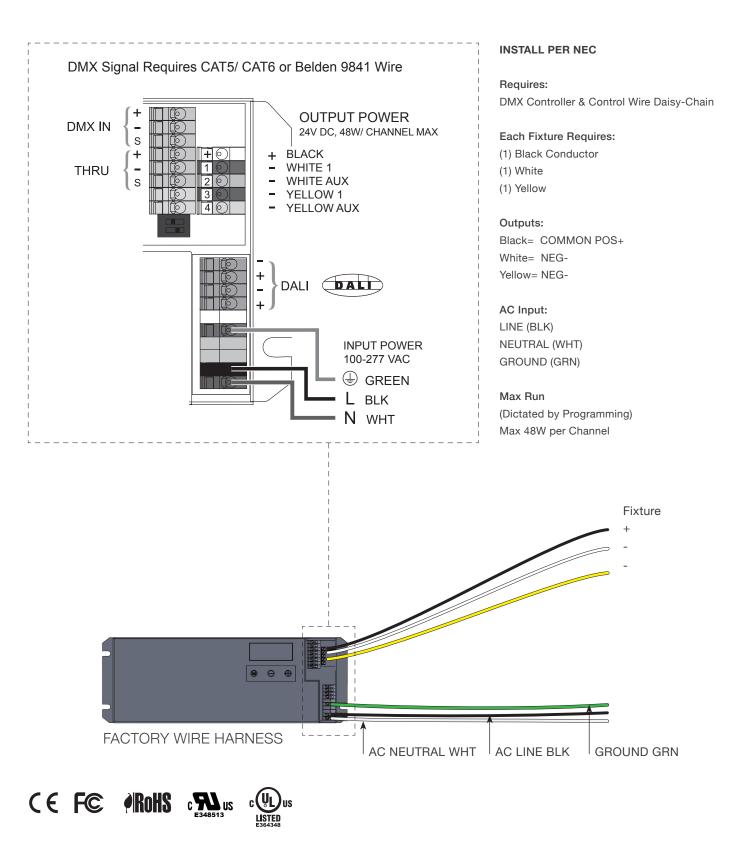


Requires, Sold Separately: Aion LED DTM

Components of a complete system include: Aion LED A-Track Light Engine, Aion LED A-Track housing with diffuser lens, & Aion LED driver (power supply). Dimmer not included. Approved dimmers, controls, power supplies, cable, & other components only. Contact Aion LED for questions regarding compatibility. Electrician installed. Strictly adhere to NEC & local building code. Limited 5-year warranty against manufacturing defects only, does not cover labor; voided by: inadequate ventilation, field modifications, installation by unqualified personnel, unapproved controls, drivers, cabling, other devices, not following installation guidelines & protocol, general negligence. Installer assumes all liability with regard to property & safety. This product is UL listed. See separate "Aion LED Warranty Terms" & additional instructional materials for more information. Authorized installers only. Systems tested prior to shipping.



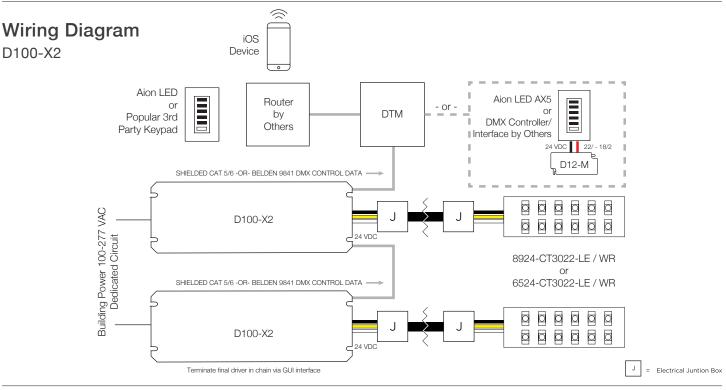




Components of a complete system include: Aion LED A-Track Light Engine, Aion LED A-Track housing with diffuser lens, & Aion LED driver (power supply). Dimmer not included. Approved dimmers, controls, power supplies, cable, & other components only. Contact Aion LED for questions regarding compatibility. Electrician installed. Strictly adhere to NEC & local building code. Limited 5-year warrantly against manufacturing defects only, does not cover labor; volded by: inadequate ventilation, field modifications, installation by unqualified personnel, unapproved controls, drivers, cabling, other devices, not following installation guidelines & protocol, general negligence. Installer assumes all liability with regard to property & safety. This product is UL listed. See separate "Aion LED Warranty Terms" & additional instructional materials for more information. Authorized installers only. Systems tested prior to shipping.







Installation Instructions

- Install per NEC and Local code by qualified personnel 1.
- 2. Requires UL Listed enclosure with adequate ventilation
- 3. Strain-relief wiring to enclosure to prevent wires from pulling out
- Wire AC power with 18AWG power wire 4.
- Ensure that jacket goes all the way into connector 5.
- Connect DMX controller to 'DMX in' on first unit with Belden 6. 9841 DMX wire (plus, minus, shield),-or- shielded CAT5/6
- Daisy chain additional units from 'DMX out' to 'DMX' of 7. following unit with Belden 9841 cable -or- shielded CAT5/6

- 8. Terminate only the final unit in DMX chain via programming interface
- 9. Wire fixture to wire harness with wire nuts [White, Yellow, DC+ (Black)]
- 10. Drivers are pre-programmed and tested at Aion LED for specific Aion LED fixtures. Each of the four D100-X series models (X1,X2, X3, X4) ship with a separate and unique Aion LED factory wiring harness for plug and play functionality and to eliminate mistakes in the field. Aside from changing the default DMX address (1) via supplied GUI interface, or activating "Termination" on the final unit in a control chain, only certified integrators and gualified personnel should attempt changing other settings. Default programming settings are for reference only.



Components of a complete system include: Aion LED A-Track Light Engine, Aion LED A-Track housing with diffuser lens, & Aion LED driver (power supply). Dimmer not included. Approved dimmers, controls, power supplies, cable, & other components only. Contact Aion LED for questions regarding compatibility. Electrician installed. Strictly adhere to NEC & local building code. Limited 5-year warranty against manufacturing defects only, does not cover labor; volded by: inadequate ventilation, field modifications, installation by unqualified personnel, unapproved controls, drivers, cabling, other devices, not following installation guidelines & protocol, general negligence. Installer assumes all liability with regard to property & safety. This product is UL listed. See separate "Aion LED Warranty Terms" & additional instructional materials for more information. Authorized installers only. Systems tested prior to shipping.



AIONLED.COM | (415) 255-AION © 2018 Aion LED. All Rights Reserved



Programming Guide

USER MENU	Highlighted Yellow = User Defined
M	DMX Address = <mark>1</mark> Default
M	Network Resolution = 8 bit
M	Term = <mark>No</mark> terminate final driver in chain
M	Network Set = Manual
M	Interpolation = White

TO LOCK/ UNLOCK MODE MENU

M +

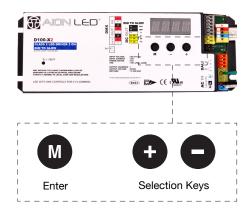
Hold for 3 seconds, then select (+) or (-) to lock or unlock

TO ACCESS OUTPUT MENU

M + +	Hold for 0.5 seconds LED = 2 - 4 L
M	External Input = OFF
M	Dim Curve = Log

TO ACCESS MODE MENU

M	Hold for 3 seconds SET MODE = DMX
● + ●	SET MODE = <mark>DMX, DALI, </mark> SHOW
M	Select M to Select



Can operate Aion LED X Series with DMX or DALI controls. DMX as default. To change to DALI, follow appropriate steps on page 2 of programming guide.

Ensure all wiring is correct and properly terminated

Default DMX address is 1 and can be changed via GUI interface.

Drivers are pre-programmed and tested at Aion LED for specific Aion LED fixtures. Each of the four D100-X series models (X1,X2, X3, X4) ship with a separate and unique Aion LED factory wiring harness for plug and play functionality and to eliminate mistakes in the field.

Aside from changing the default DMX address (1) via supplied GUI interface, or activating "Termination" on the final unit in a control chain, only certified integrators and qualified personnel should attempt changing other settings. Default programming settings are for reference only.



Components of a complete system include: Aion LED A-Track Light Engine, Aion LED A-Track housing with diffuser lens, & Aion LED driver (power supply). Dimmer not included. Approved dimmers, controls, power supplies, cable, & other components only. Contact Aion LED for questions regarding compatibility. Electrician installed. Strictly adhere to NEC & local building code. Limited 5-year warrantly against manufacturing defects only, does not cover labor; voided by: inadequate ventilation, field modifications, installation by unqualified personnel, unapproved controls, drivers, cabling, other devices, not following installation guidelines & protocol, general negligence. Installer assumes all liability with regard to property & safety. This product is UL listed. See separate "Aion LED Warranty Terms" & additional instructional materials for more information. Authorized installers only. Systems tested prior to shipping.



Programming Guide

D100-X2

DALI

DALI	
Μ	Press M to view the number of ballasts connected (Channels per fixture). Address is set by DALI Control (or via LED type set in DMX menu.)
М	Press M again to view address (ADDR SET) or if one has not been set (NO ADDR)
M	Press M again to exit configuration and turn off display

SHOW

M	Press M and (+) or (-) to select a different SHOW sequence (1-20)
M	Press M again and (+) or (-) to change the speed (SPD) of the selected show sequence (-99 through 99)-99Twice as Slow0Sequence's Default99Twice as Fast
M	Press M again and (+) or (-) to change the intensity (INT) of the selected show sequence (0 through 255) 0 Off 255 Full On
M	Press M again to exit configuration and turn off display

In DALI mode, fixtures are addressed through the DALI controller

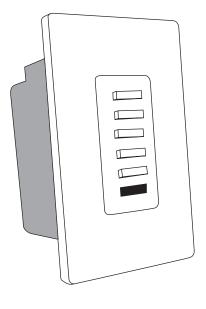
SHOW mode is intended to pretest fixtures prior to controls installation. Return to DMX or DALI mode after testing.







AX5-2 Compact DMX Controller





AX5 ships pre-programmed to factory default settings per application

Standard Decora[™] Mounting

Optional programming software, USB interface & remote control available

Requires Approved DMX Signal Cable, Including Belden 9841 -Sold Separately

Requires D12-M-24 Power Supply

MODEL	AX5-2
DIMENSIONS (L-W-H)"	1.8 x 1.8 x 4.1"
WEIGHT	2.9 oz
POWER	2- POSITION SPRING CLIP TERMINAL
DMX PORT	3- POSITION REMOVABLE TERMINAL BLOCK
INPUT	24 VDC

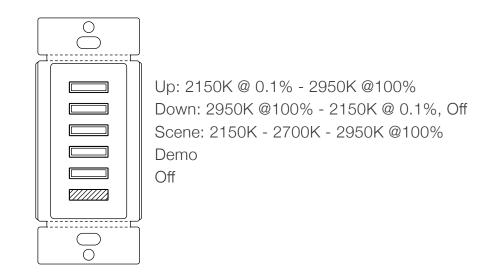
Components of a complete system include: Aion LED A-Track Light Engine, Aion LED A-Track housing with diffuser lens, & Aion LED driver (power supply). Dimmer not included. Approved dimmers, controls, power supplies, cable, & other components only. Contact Aion LED for questions regarding compatibility. Electrician installed. Strictly adhere to NEC & local building code. Limited 5-year warrantly against manufacturing defects only, does not cover labor; voided by: inadequate ventilation, field modifications, installation by unqualified personnel, unapproved controls, drivers, cabling, other devices, not following installation guidelines & protocol, general negligence. Installer assumes all liability with regard to property & safety. This product is UL listed. See separate "Aion LED Warranty Terms" & additional instructional materials for more information. Authorized installers only. Systems tested prior to shipping.





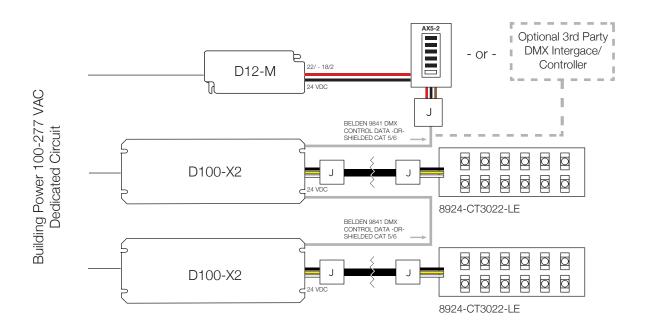
Default Programming

AX5-2



Wiring Diagram

AX5-2



J = Electrical Juntion Box

Components of a complete system include: Aion LED A-Track Light Engine, Aion LED A-Track housing with diffuser lens, & Aion LED driver (power supply). Dimmer not included. Approved dimmers, controls, power supplies, cable, & other components only. Contact Aion LED for questions regarding compatibility. Electrician installed. Strictly adhere to NEC & local building code. Limited 5-year warrantly against manufacturing defects only, does not cover labor; volded by: inadequate ventilation, field modifications, installation by unqualified personnel, unapproved controls, drivers, cabling, other devices, not following installation guidelines & protocol, general negligence. Installer assumes all liability with regard to property & safety. This product is UL listed. See separate "Aion LED Warranty Terms" & additional instructional materials for more information. Authorized installers only. Systems tested prior to shipping.





LEADS & PLUGS

Dim to Glow Low-Voltage Class 2/3 Power Cable by Aion LED UV Rated · Indoor/ Outdoor

Fixture Power Lead

Fixture Power Lead	White Jacket	Black Jacket	
12" Power Lead	CT-A12	CTB-A12	
24" Power Lead	CT-A24	CTB-A24	
48" Power Lead	CT-A48	CTB-A48	

Hard Wire Jumper- Recommended with WR Type & LE Applications Only

Hard Wire Jumper	White Jacket	Black Jacket	
4" Hard Wire Jumper	CT-C4	CTB-C4	
12" Hard Wire Jumper	CT-C12	CTB-C12	
24" Hard Wire Jumper	CT-C24	CTB-C24	

3 Pin Plugs- Recommended with all AT Series Housings & Fixtures

3 Pin Jumper w/ Disconnect	White Jacket	Black Jacket
4" Jumper with Disconnect	CT-BP4	CTB-BP4
12" Jumper with Disconnect	CT-BP12	CTB-BP12
24" Jumper with Disconnect	CT-BP24	CTB-BP24
48" Jumper with Disconnect	CT-BP48	CTB-BP48

Patch Cord- Optional, to Extend Length

Patch Cord	White Jacket	Black Jacket	
24" M to F Extension Cord	BP-3FM24	BPB-3FM24	
48" M to F Extension Cord	BP-3FM48	BPB-3FM48	
96" M to F Extension Cord	BP-3FM96	BPB-3FM96	



Black standard for dark bronze housings White standard for silver housings

Components of a complete system include: Aion LED A-Track Light Engine, Aion LED A-Track housing with diffuser lens, & Aion LED driver (power supply). Dimmer not included. Approved dimmers, controls, power supplies, cable, & other components only. Contact Aion LED for questions regarding compatibility. Electrician installed. Strictly adhere to NEC & local building code. Limited 5-year warranty against manufacturing defects only, does not cover labor; voided by: inadequate ventilation, field modifications, installation by unqualified personnel, unapproved controls, drivers, cabling, other devices, not following installation guidelines & protocol, general negligence. Installer assumes all liability with regard to property & safety. This product is UL listed. See separate "Aion LED Warranty Terms" & additional instructional materials for more information. Authorized installers only. Systems tested prior to shipping.





Unless Otherwise Noted, Leads are 24" and Plugs are 4". Other Lengths Available

	CONFIGURATION 1 Power Lead to Fixture Default, Unless Otherwise Noted					
	CONFIGURATION 2 Power Lead to Fixture with End Lead					
	CONFIGURATION 3 Power Lead to Fixture with End Plug					
	CONFIGURATION 4 Power Plug to Fixture with End Plug					
	CONFIGURATION 5 Power Plug to Fixture					
	CONFIGURATION 6 NOT COMPATIBLE WITH TRACK Power Lead to Fixture with Jumper to Next Fixture					
	CONFIGURATION 7 NOT COMPATIBLE WITH TRACK Jumper to Fixture with Jumper to Next Fixture					
	CONFIGURATION 8 NOT COMPATIBLE WITH TRACK Jumper to Fixture					
A-TRACK FIXTURES Pre-assembled: ≤ 8 ft (96 in) Assembly Required: > 8 ft (96 in)						
driver (pe Aion LEE warranty by unqua negligen	ents of a complete system include: Aion LED A-Track Light Engine, A ower supply). Dimmer not included. Approved dimmers, controls, po of or questions regarding compatibility. Electrician installed. Strictly against manufacturing defects only, does not cover labor; voided by lified personnel, unapproved controls, drivers, cabling, other devices ce. Installer assumes all liability with regard to property & safety. This additional instructional materials for more information. Authorized in	wer supplies, cable, & other componer r adhere to NEC & local building code r: inadequate ventilation, field modifica , not following installation guidelines & product is UL listed. See separate "Air	nts only. Contact . Limited 5-year tions, installation protocol, general on LED Waranty	AIONLED.COM (415) 255-AION Modified: March 14, 2018 2018 Aion LED. All Rights Reserved		

© 2018 Aion LED. All Rights Reserved



NAME		LOCATION	SPECIFIER					
HOUSING	AT AT SERIES HOUSING	E Frosted P Prismatic C Clear G Grazer (AT402 only)	FINISH Silver (Standard- leave blank) BRZ Dark Bronze	Please input fix configuration ty Light Engin Track mea cut to the Precision Light Engin Track is cut tolerance				
MOUNTING	Standard Mounting Clips (Standard) Image: Clips (Standard) Image: Pivot Mounting Clips (Sold Separately, Not Included) Image: Clips (Sold Separately, Not Included) Image: AT40-MC-P1 AT40-MC-P3 400 Series A-Track, 1" AT80-MC-P3 800 Series A-Track, 3" Image: Clips (Sold Separately, Not Included)							
LIGHT ENGINE	LIGHT ENGINE	- CT3022 -	- LE					
DIM TO CLOW. L	8 9 8924 1 5 1524 6 5 6524							
	POWER LEADS	JUMPER W/ DISCONNECT PLUGS	HARD WIRED JUMPERS	Notes Refer to Light El Engine Increme		ts for Light		
LEADS	CT-A24 White CTB-A24 Black CT-A Custom	CT_BP4 White CTBBP4 Black CT_BP Custom	C T-C 4WhiteC T B-C 4BlackC T-CCustom	Allow tolerance for wiring/ plugs Fixtures up to Class 2 max. length Fully assembled up to ≤ 8 ft. (96 in). Fixtures > 8 ft. (96 in) may require assembly the job site.		th in).		
	X DMX, 2 CHANNEL	AX5 DMX CONTROLLER	DYNAMIC TUNER MODULE & IOS APP					
DRIVER	D100-X2	AX5-2 D12-M	 Configuration A No Keypad Configuration B Aion LED Keypad Configuration C Authorized 3rd Party Control 	SIGNATURE Final Order Lengths (Requires Signature Budgetary only, requires field verificatio				

Components of a complete system include: Aion LED A-Track Light Engine, Aion LED A-Track housing with diffuser lens, & Aion LED driver (power supply). Dimmer not included. Approved dimmers, controls, power supplies, cable, & other components only. Contact Aion LED for questions regarding compatibility. Electrician installed. Strictly adhere to NEC & local building code. Limited 5-year warranty against manufacturing defects only, does not cover labor; voided by: inadequate ventilation, field modifications, installation by unqualified personnel, unapproved controls, drivers, cabling, other devices, not following installation guidelines & protocol, general negligence. Installer assumes all liability with regard to property & safety. This product is UL listed. See separate "Aion LED Warranty Terms" & additional instructional materials for more information. Authorized installers only. Systems tested prior to shipping.